

USER'S GUIDE FOR

Water proofing and Roofing welder



Beijing Chinasigns Information Technology CO.,LTD.

Tel:0086-10-63705868

Fax:0086-10-51118313

Introduction:

Hot air welding machine is used for overlap welding of roofing membranes, marquees, pool liner and canvas etc.

- \diamond Easy welding, widely used for welding PVC-P, ECB, EPDM, CSPE and TPO materials.
- \diamond Digital display to show the actual welding temperature
- \diamond High speed welding at 1.5-6m/min
- ♦ Accurate welding ensure materials' fastness and flatness.
- ♦ Constant temperature and speed won't be facilely effected by ambient

Specification


Technical Parameter:

Technical data	220V/3400W/50Hz
Welding temperature	20~500°C ±1°C




Air flow range	500 l/min 50~100%
Pressure static	max. 5000 Pa (50 mbar)
Welding speed	1.5~6.5 m/min
Size	72X51X48cm
Welding seam width	45 mm
Gross weight	50 kgs

ILLUSTRATION:



1.


Shift the lift handle, so that the machine can move easily



2.

Pull the front handle when moving machine.





3.

Switch off the motor, controlling the machine's walking.



4.

Adjust walking speed, set welding speed according to different materials' thickness.



5.

Digital display which used to show the working degree. (It has been adjusted as standard degree when testing it before leaving factory)



6.


Indicator Light show working when connect power.





7.

The air dam walking together with the drive wheel to keep the materials flat when welding.



8.

The guiding wheel walking along the side of the materials when welding, which can make sure that will be symmetrical and complanate.



9.

Touching Switch. Combine with following illustrations and begin welding.





10.

Remove the heat gun to touch the touching switch and turn on the heat gun to begin welding.





Hold the handle when the machine welding.